
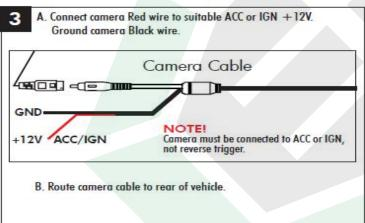


SKU: FC-TOYO


Factory Connect Camera System: Toyota













Camera Installation Instructions:

- Please Note: Generally, the MALE end of the harness will plug into an **EMPTY PORT** behind your radio and not T-Harnees in.
- Our camera comes with an RCA extension cable that has power leads on both ends. This is designed to run the cameras power from the rear, to the front where it will connect onto the free hanging **RED** lead of the harness. This will gain camera power using the harness instead of a reverse trigger which is preferred for our cameras.
- Before fully mounting the camera, test the cameras viewing angle. Generally speaking, the Flush Mount Camera is preferred for most vehicles and mount mount under the license plate lip.